

### 4-PERSON OFFICE DIVIDER CUBICLE WALLS | SAPPHIRE CUBICLE SYSTEM | 5'X5'X65"H



# \$9,754.24

Overall Footprint Size: 10'8"W x 10'8"D x 65"H
Individual Workstation Size: 5' x 5' x 65"H

• Panels Pictured:

• **Fabric:** Slate and Charcoal

• Laminate: White

Glass: Clear Tempered
Worksurface Pictured: None

Trim Pictured: SilverStorage Shown: None



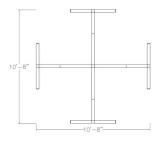
# The configuration pictured is completely customizable! View the fabric and laminate options to the left


1. Due to screen resolution and lighting variations color may look different in person from what you see in the image.


Contact our designers to create your dream office. 1-888-993-3757 or e-mail sales@skutchi.com

SKU: SAPC-LC12-5x5x65

#### **GALLERY IMAGES**







#### **PRODUCT DESCRIPTION**

## Why Buy Our 4-Person Office Divider Cubicle Walls?

Looking to add 4-person office divider cubicle walls to your business or workplace? The <u>Sapphire</u> <u>Cubicle System</u> makes it possible to create any shaped workspace partition dividers you can imagine.



This modular, commercial-grade cubicle system is both versatile and durable. Its lightweight aluminum frame and demountable construction makes it the perfect choice for any office or work environment.

Because of its freestanding scalability and design, any 4-person office divider cubicle walls can be added to if needed. Also, the **Sapphire Cubicle System** features a variety of choices for the panels (multicolored fabrics, patterned laminates, and tempered glass) and offers panels reaching 39", 52", and 65" in height.

And don't forget, this cubicle system also offers electrical cord/data networking cable conduits along the base of each panel to hide cable clutter.

#### What Comes With This Product?

The 4-person office divider cubicle walls pictured on this page consists of our **Sapphire Cubicle System** divider panels with laminate panels. You can select other colors for the panels, change the overall dimensions of the workspace sizes, or adjust the height of the panel divider walls. It's completely freestanding, so no need to bolt it to the wall, floor, or ceiling.

Use it to partition off areas such as examination rooms, classrooms, waiting areas, or wherever you need to separate space.

#### What Else?

Finally, it's important you have a clear understanding of all options, accessories, and preferences available for our 4-person office divider cubicle walls. For this reason, we suggest you contact *SKUTCHI Designs Inc.* today. Whatever questions you have, we can answer. Our goal is to make ordering your cubicles and divider walls as easy as possible.